



KITCHEN COLLECTION

ABEYAUSTRALIA

ABEY AUSTRALIA IS AN AUSTRALIAN-BASED FAMILY BUSINESS WITH MORE THAN 60 YEARS' EXPERIENCE. FOR 25 YEARS, ABEY HAS BEEN RECOGNISED AS ONE OF THE LEADERS IN THE AUSTRALIAN KITCHEN AND BATHROOM INDUSTRY, MANUFACTURING AND DISTRIBUTING MORE THAN 3500 PRODUCTS THROUGHOUT AUSTRALASIA.

THE ABEY RANGE FOCUSES ON INNOVATIVE SOLUTIONS, EFFICIENT TECHNOLOGIES AND PRACTICES, AND OUTSTANDING DESIGN. IN RECENT YEARS, ABEY HAS BECOME THE COMPANY OF FIRST-CALL FOR THE BEST EUROPEAN DESIGN AND INNOVATION IN THE AUSTRALASIAN KITCHEN AND BATHROOM MARKET.











SINK MATERIALS







LEGEND

SINK INSTALLATION













































TAP FINISHES













































SCHOCKCOLLECTION

SCHOCK was established in 1924 and took the world by storm with the creation of the first granite sink in 1979, which to this day continues to be manufactured in Germany. The quality German engineered sinkware has been created using state-of-the art composite Nanogranite® materials.

It offers exceptional strength and durability, stain resistance and inert, antibacterial properties. The SCHOCK range includes 90 patents and over 200 sink models, in various colours and finishes. You can expect the material technology to be impact and stain resistant, heat resistant, food safe and also offer a dirt repellent effect. SCHOCK sinks are created to last and to leave the surface free of odour.

CRISTADUR®

CRISTALITEO®



MADE IN GERMANY



195MM

SCHOCK

SIGNUS N-100XLY

MIN CABINET SIZE 900MM





OPTIONAL ACCESSORIES (SEE PG 72)

SCHOCK SIGNUS D200

OVERALL SINK SIZE L1160MM X W500MM

BOWL DEPTH S 170MM | L 195MM MIN CABINET SIZE



CODE No.













SCHOCK SIGNUS D100

OVERALL SINK SIZE L860MM X W500MM

BOWL DEPTH

MIN CABINET SIZE

MIN CABINET SIZE



* ORDER IN ONLY

SCHOCK

BOWL DEPTH

OVERALL SINK SIZE L790MM X W500MM

SIGNUS N-100XL

CODE No.

D100B MAGMA D100S STONE D100W POLARIS D100BZ BRONZE





OPTIONAL ACCESSORIES (SEE PG 72)



CODE No. N-100XLB MAGMA N-100XLS STONE N-100XLW POLARIS

N-100XLBZ BRONZE **CRISTADUR®**





OPTIONAL ACCESSORIES (SEE PG 72)

SCHOCK SOHO N100S

OVERALL SINK SIZE L450MM X W430MM

BOWL DEPTH

MIN CABINET SIZE 500MM



CODE No. N100SB MAGMA N100SS STONE N100SW POLARIS N100SBZ BRONZE

CODE No. N-100XLYB MAGMA

N-100XLYS STONE

N-100XLYW POLARIS

N-100XLYBZ BRONZE

CRISTADUR®

CRISTADUR®



OPTIONAL ACCESSORIES (SEE PG 72)



OVERALL SINK SIZE L550MM X W430MM

BOWL DEPTH

MIN CABINET SIZE



N120B MAGMA N120S STONE N120W POLARIS N120BZ BRONZE

CODE No.

CRISTADUR®



OPTIONAL ACCESSORIES (SEE PG 72)

SCHOCK SOHO N150

OVERALL SINK SIZE L550MM X W430MM

BOWL DEPTH S 130MM | L 200MM MIN CABINET SIZE





CRISTADUR®









SCHOCK **HORIZONT N200**

OVERALL SINK SIZE L860MM X W500MM

BOWL DEPTH 195MM | 195MM

MIN CABINET SIZE









OPTIONAL ACCESSORIES (SEE PG 72) 01 03 23 37 48 49

SCHOCK WEMBLEY WD200

OVERALL SINK SIZE L1160MM X W510MM

BOWL DEPTH

MIN CABINET SIZE 800MM

CODE No. WD200MC CLIFF WD200MP PEARL WD200B MAGMA WD200S STONE WD200BZ BRONZE

CRISTADUR®



OPTIONAL ACCESSORIES (SEE PG 72)



SCHOCK **HORIZONT N200U**

OVERALL SINK SIZE L860MM X W442MM

BOWL DEPTH

MIN CABINET SIZE



CODE No. N200UB MAGMA

N200US STONE N200UW POLARIS N200UBZ BRONZE

CRISTADUR®



OPTIONAL ACCESSORIES (SEE PG 72)

SCHOCK WEMBLEY WD100

OVERALL SINK SIZE L860MM X W500MM

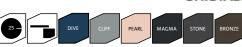
BOWL DEPTH

MIN CABINET SIZE

WD100MD DIVE WD100MC CLIFF WD100MP PEARL WD100B MAGMA WD100S STONE WD100BZ BRONZE

CODE No.

CRISTADUR®





OPTIONAL ACCESSORIES (SEE PG 72)





SCHOCK PREP STATION PD150

OVERALL SINK SIZE CRISTADUR®

BOWL DEPTH S140MM | L 231MM





INCLUDED ACCESSORIES



OPTIONAL RECOMMENDED TAP **CONOS PRO TAP** 528006

OPTIONAL ACCESSORIES (SEE PG 72)

SCHOCK FORMHAUS FD100

OVERALL SINK SIZE L1000MM X W500MM

BOWL DEPTH 190MM

MIN CABINET SIZE



CODE No. FD-100LB ONYX FD-100LW ALPINA

CRISTALITE **



OPTIONAL ACCESSORIES (SEE PG 72)



SCHOCK FORMHAUS FD200

OVERALL SINK SIZE L1160MM X W500MM

BOWL DEPTH 190MM | 190MM MIN CABINET SIZE



CODE No. FD-200LB ONYX FD-200LW ALPINA







SCHOCK **TYPOS TD200**

OVERALL SINK SIZE L1160MM X W500MM



CODE No. TD200B ONYX TD200W ALPINA TD200C CONCRETE TD200CR CROMA



OPTIONAL ACCESSORIES (SEE PG 72)



SCHOCK TYPOS TD100

OVERALL SINK SIZE L860MM X W500MM

BOWL DEPTH

MIN CABINET SIZE



CODE No.

TD100B ONYX TD100W ALPINA TD100C CONCRETE TD100CR CROMA





OPTIONAL ACCESSORIES (SEE PG 72)

SCHOCK

OVERALL SINK SIZE 435MM ROUND

BOWL DEPTH

500MM





EURO ER100

MIN CABINET SIZE





SCHOCK **TYPOS TN200**

OVERALL SINK SIZE L860MM X W500MM

BOWL DEPTH 200MM | 200MM MIN CABINET SIZE





OPTIONAL ACCESSORIES (SEE PG 72)

SCHOCK VIRTUS VN100XL

OVERALL SINK SIZE L838MM X W530MM

BOWL DEPTH

MIN CABINET SIZE



CODE No.

CODE No.

ER-100B ONYX

ER-100W ALPINA

ER-100CR CROMA

ER-100C CONCRETE

CRISTALITE **

VN-100XLB ONYX VN-100XLW ALPINA VN-100XLC CONCRETE VN-100XLCR CROMA

CRISTALITE **



OPTIONAL ACCESSORIES (SEE PG 72)

CODE No.

TN200B ONYX

TN200W ALPINA TN200C CONCRETE

TN200CR CROMA

CRISTALITE **

SCHOCK **QUADRO QN150**

OVERALL SINK SIZE L550MM X W430MM

BOWL DEPTH S130MM | L 200MM MIN CABINET SIZE

CODE No. ON-150B ONYX QN-150W ALPINA ON-150C CONCRETE ON-150CR CROMA





OPTIONAL ACCESSORIES (SEE PG 72)



SCHOCK **QUADRO QN100**

OVERALL SINK SIZE L550MM X W430MM

BOWL DEPTH

MIN CABINET SIZE











CODE No.

ON-100SB ONYX

QN-100SW ALPINA ON-100SC CONCRETE

QN-100SCR CROMA

CRISTALITEO®

CODE No.

ON-100B ONYX

QN-100W ALPINA

QN-100C CONCRETE

CRISTALITEO"

ON-100CR CROMA



OPTIONAL ACCESSORIES (SEE PG 72) 03 44 01 50 02 63

SCHOCK **QUADRO QN100S**

OVERALL SINK SIZE L450MM X W430MM

BOWL DEPTH

MIN CABINET SIZE













OPTIONAL ACCESSORIES (SEE PG 72)



WHAT IS THE DIFFERENCE BETWEEN CRISTADUR AND CRISTALITE?

Our patented premium material CRISTADUR® boasts a lovely silky texture and feel, with intensely shimmering colours and the easy-care dirt repellent effects, CRISTADUR® models can be further enhanced with many premium features (such as matching trim) and have won numerous awards.

CRISTALITE® has a slightly rough, stoney surface finish and comes in many fashionable shades. It is the classic SCHOCK sink boasting a tough and easy-to-clean finish, The on-trend material not only looks great, it's also attractely priced.




CRISTADUR®

- Patented premium finish with silky texture and intense colours
- Dirt-repellent effect makes it extremely easy to clean
- Flushmounted installation and various premium features available

CRISTALITEO"

- Stoney, slightly rough finish
- On-trend material available in many fashionable, natural-looking shades
- Robust sink, beautiful in appearance



CHAMBORDCOLLECTION

Over the course of history, France has become synonymous with rich culture and strong heritage which is embodied through the spirit of **Chambord**. The desire for beautiful French craftsmanship is expressed through each product, from design to manufacturing and from raw materials to the finished product. Chambord have been using the same techniques, precision and pride since 1896. Bringing their product into your kitchen, you are bringing a piece of history and prestige.

These kitchen sinks are easy to clean, insensitive to temperature and effortlessly hygienic. Chambord sinks are statement as well as an object of utility at home in the grandest of kitchens.







CHAMBORD PHILIPPE II GRANITE

OVERALL SINK SIZE L762MM X W460MM

BOWL DEPTH



CODE No. PHILIPPE-2WGR



NEW

CHAMBORD PHILIPPE II GRANITE

OVERALL SINK SIZE L762MM X W460MM

BOWL DEPTH



CODE No. PHILIPPE-2BGR



NFW

CHAMBORD PHILIPPE II FIRECLAY

OVERALL SINK SIZE L762MM X W460MM

BOWL DEPTH 250MM



CODE No. PHILLIPE-2W



NEW ,

CHAMBORD PHILIPPE II FIRECLAY

OVERALL SINK SIZE L762MM X W460MM

BOWL DEPTH 250MM



CODE No. PHILIPPE-2B



CHAMBORD PHILIPPE II FIRECLAY (PHILLIPE-2W) WITH ARMANDO VICARIO SINGLE LEVER MIXER (2050BN)

DECORATED CHAMBORD HENRI

Intricately detailed and extremely elegant, our decorated HENRI range of Chambord sinks are the product of generations of tradition. Each of the three designs showcase the beauty and luxury of French Farmhouse design. Delicately hand-made in Europe, each piece is also made to order with a leadtime of 18 weeks. When you choose a decorated sink, you will also receive a certificate of authenticity on the quality and uniqueness of each piece.











PROVENCE





BRETAGNE







CHAMBORD **HENRI-3W**

OVERALL SINK SIZE L997MM X W470MM

BOWL DEPTH 220MM | 220MM



CODE No. HENRI-3W



OPTIONAL ACCESSORIES (SEE PG 72)

OI

CHAMBORD **HENRI-2W**

OVERALL SINK SIZE L795MM X W470MM

BOWL DEPTH 220MM



CODE No. HENRI-2W



OPTIONAL ACCESSORIES (SEE PG 72)



CHAMBORD **HENRI-1W**

OVERALL SINK SIZE L595MM X W470MM

BOWL DEPTH 220MM



CODE No. HENRI-1W



OPTIONAL ACCESSORIES (SEE PG 72)





CHAMBORD LOUIS-3W

OVERALL SINK SIZE L997MM X W480MM

BOWL DEPTH 220MM | 220MM



CODE No. LOUIS-3W



OPTIONAL ACCESSORIES (SEE PG 72)

CHAMBORD LOUIS-2W

OVERALL SINK SIZE L795MM X W480MM

BOWL DEPTH



CODE No. LOUIS-2W



OPTIONAL ACCESSORIES (SEE PG 72)

CHAMBORD LOUIS-1W

OVERALL SINK SIZE L595MM X W480MM

BOWL DEPTH



CODE No. LOUIS-1W



OPTIONAL ACCESSORIES (SEE PG 72)

CHAMBORD **CLOTAIRE I***

OVERALL SINK SIZE L595MM X W500MM

BOWL DEPTH



CODE No. CLOTAIRE-1W



OPTIONAL ACCESSORIES (SEE PG 72)

CHAMBORD **CLOTAIRE II***

OVERALL SINK SIZE L800MM X W500MM

BOWL DEPTH 220MM | 220MM



CODE No. CLOTAIRE-2W



TAPHOLE CAN BE DRILLED

COMING SOON

CHAMBORD CLOTAIRE III'

OVERALL SINK SIZE L898MM X W660MM

BOWL DEPTH



CODE No. CLOTAIRE-3W



"The spirit of **Chambord** has become synonymous with rich culture and strong heritage."

BARAZZACOLLECTION

Based in Santa Lucia di Piave in Northern Italy, **Barazza** has over 40 years experience in producing sinkware and appliances that give you the freedom to be creative with your cooking space. Synonymous with high performance and advanced design, Barazza will always produce high-quality Stainless Steel worktops, sinks and appliances, all of which are designed and manufactured in Italy.





CODE No.

1X1840I

CODE No.

1X3440I

NEW

BARAZZA **R15**

OVERALL SINK SIZE L220MM X W440MM

BOWL DEPTH

MIN CABINET SIZE 300MM





BARAZZA **R15**

OVERALL SINK SIZE L340MM X W440MM

BOWL DEPTH

MIN CABINET SIZE 400MM







OPTIONAL ACCESSORIES (SEE PG 72)

NEW

BARAZZA **R15**

OVERALL SINK SIZE L450MM X W440MM

BOWL DEPTH 195MM MIN CABINET SIZE 500MM

CODE No.

1X4540I

CODE No. 1X7040I

CODE No.

CODE No.

1X752IL

1X752IR

1X842I





OPTIONAL ACCESSORIES (SEE PG 72)

10 02 41 63

NEW

BARAZZA **R15**

OVERALL SINK SIZE L750MM X W440MM

BOWL DEPTH

MIN CABINET SIZE 800MM





OPTIONAL ACCESSORIES (SEE PG 72)
10 02 41 63

NEW

BARAZZA **R15**

OVERALL SINK SIZE L750MM X W440MM

BOWL DEPTH

MIN CABINET SIZE 800MM

MIN CABINET SIZE





OPTIONAL ACCESSORIES (SEE PG 72

NEW

BARAZZA **R15**

OVERALL SINK SIZE L750MM X W440MM

BOWL DEPTH S 140MM | L 200MM





OPTIONAL ACCESSORIES (SEE PG 72)

10 02 41 63



BARAZZA **CUBO 170D**

OVERALL SINK SIZE L655MM X W455MM

BOWL DEPTH 5 170MM | L 215MM

MIN CABINET SIZE 700MM





OPTIONAL ACCESSORIES (SEE PG 72)
02 11 24 40 41 63

BARAZZA **CUBO 500**

OVERALL SINK SIZE L555MM X W455MM

BOWL DEPTH 215MM

MIN CABINET SIZE 600MM





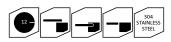
OPTIONAL ACCESSORIES (SEE PG 72)
02 11 24 40 41 63

BARAZZA **CUBO 400**

OVERALL SINK SIZE L455MM X W455MM

BOWL DEPTH

MIN CABINET SIZE 500MM



CODE No. AFS400

CODE No. AFS170D

CODE No. AFS500



OPTIONAL ACCESSORIES (SEE PG 72)
02 11 24 40 41 63

BARAZZA CUBO 400D

OVERALL SINK SIZE L885MM X W455MM

BOWL DEPTH

MIN CABINET SIZE





OPTIONAL ACCESSORIES (SEE PG 72)

BARAZZA **CUBO 340**

OVERALL SINK SIZE L395MM X W455MM

BOWL DEPTH

MIN CABINET SIZE



CODE No. AFS340



OPTIONAL ACCESSORIES (SEE PG 72)

CODE No.

AFS400D



BARAZZA EASY 2

OVERALL SINK SIZE L860MM X W500MM

BOWL DEPTH 215MM | 215MM MIN CABINET SIZE 900MM





OPTIONAL ACCESSORIES (SEE PG 72)
02 23 40 41

BARAZZA EASY 1

OVERALL SINK SIZE L860MM X W500MM

BOWL DEPTH 215MM

MIN CABINET SIZE 900MM





OPTIONAL ACCESSORIES (SEE PG 72)
02 23 40 41

BARAZZA **LAB 90**

OVERALL SINK SIZE L860MM X W510MM

BOWL DEPTH

MIN CABINET SIZE 900MM



CODE No. 1LLB90



BARAZZA **EASY 200**

OVERALL SINK SIZE L1160MM X W500MM

BOWL DEPTH

MIN CABINET SIZE 900MM

NOTE L Indicates left bowl positioning. R Indicates right bowl positioning.

CODE No.

EASY200L

EASY200R

CODE No. EASY2

CODE No. EASY1



OPTIONAL ACCESSORIES (SEE PG 72)



BARAZZA **LAB 60**

OVERALL SINK SIZE L570MM X W510MM

BOWL DEPTH 248MM

MIN CABINET SIZE



CODE No. 1LLB60



BARAZZA **EASY 100**

OVERALL SINK SIZE L860MM X W500MM

BOWL DEPTH

MIN CABINET SIZE



CODE No. EASY100L EASY100R

NOTE L Indicates left bowl positioning. R Indicates right bowl positioning.









OVERALL SINK SIZE L860MM X W510MM

BOWL DEPTH 200MM MIN CABINET SIZE 600MM



CODE No. 1LMD91L 1LMD91R

NOTE

L Indicates left bowl positioning. R Indicates right bowl positioning.



BARAZZA MOOD 1LMD12

OVERALL SINK SIZE L1160MM X W510MM

BOWL DEPTH 200MM | 200MM MIN CABINET SIZE 900MM



CODE No. 1LMD12L 1LMD12R

NOTE

L Indicates left bowl positioning. R Indicates right bowl positioning.





BARAZZA

B FAST 100

OVERALL SINK SIZE L860MM X W500MM

BOWL DEPTH 210MM MIN CABINET SIZE



CODE No. BF100L BF100R

NOTE L Indicates left bowl positioning. R Indicates right bowl positioning.



OPTIONAL ACCESSORIES (SEE PG 72)



BARAZZA

B FAST 200

OVERALL SINK SIZE L1160MM X W500MM

BOWL DEPTH 210MM | 210MM MIN CABINET SIZE



CODE No. BF200L BF200R

NOTE

L Indicates left bowl positioning. R Indicates right bowl positioning.





ABEYCOLLECTION

Designed and manufactured to the world's highest quality specifications, the Abey Kitchen Collection offers inspirational, stylish and timeless products, and brings the latest in design and technology to Australia from around the world.

The Abey range is a result of consistent and on-going product development with a focus on innovation and quality. Part of our offering is the largest range of kitchen sinkware and tapware in Australia.



NEW

ABEY MONTEGO 360

OVERALL SINK SIZE L400MM X W450MM

BOWL DEPTH 210MM

MIN CABINET SIZE 500MM



CODE No. MOA360

INCLUDED ACCESSORIES





OPTIONAL ACCESSORIES (SEE PG 72)



ABEY MONTEGO 360D

OVERALL SINK SIZE L775MM X W450MM

BOWL DEPTH

MIN CABINET SIZE 900MM



CODE No. MOA360D

INCLUDED ACCESSORIES





OPTIONAL ACCESSORIES (SEE PG 72)



NEW

ABEY MONTEGO 420D

OVERALL SINK SIZE L775MM X W450MM

BOWL DEPTH MIN CABINET SIZE



CODE No. MOA420D

INCLUDED ACCESSORIES











OVERALL SINK SIZE L724MM X W440MM

BOWL DEPTH 200MM | 200MM MIN CABINET SIZE 800MM



INCLUDED LUA200





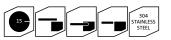
OPTIONAL ACCESSORIES (SEE PG 72)
02 07 10 32 45 63

ABEY **LUCIA 190***

OVERALL SINK SIZE L608MM X W440MM

BOWL DEPTH 5 160MM | L 200MM

MIN CABINET SIZE 700MM









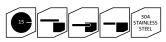
OPTIONAL ACCESSORIES (SEE PG 72)
02 07 10 32 45 63

ABEY LUCIA 130

OVERALL SINK SIZE L540MM X W440MM

BOWL DEPTH

MIN CABINET SIZE 600MM



CODE No. INCLUDED LUA130 ACCESSORIES





OPTIONAL ACCESSORIES (SEE PG 72)
02 07 10 32 45 63

ABEY LUCIA 221

OVERALL SINK SIZE L769MM X W440MM

BOWL DEPTH

MIN CABINET SIZE









OPTIONAL ACCESSORIES (SEE PG 72)

ABEY LUCIA 100

OVERALL SINK SIZE L380MM X W440MM

BOWL DEPTH

MIN CABINET SIZE



CODE No. LUA100

INCLUDED ACCESSORIES







UNDERMOUNT

ABEY LAGO 200U*

OVERALL SINK SIZE L840MM X W450MM

BOWL DEPTH

MIN CABINET SIZE 900MM



CODE No. LG200U

INCLUDED ACCESSORIES





OPTIONAL ACCESSORIES (SEE PG 72)
02 13 25 26 63

UNDERMOUNT

ABEY LAGO 180U*

OVERALL SINK SIZE L660MM X W450MM

BOWL DEPTH S 160MM | L 200MM

MIN CABINET SIZE 700MM



CODE No. LG180U

INCLUDED ACCESSORIES





OPTIONAL ACCESSORIES (SEE PG 72)
02 13 25 26 63

UNDERMOUNT

ABEY LAGO 120U

OVERALL SINK SIZE L480MM X W450MM

BOWL DEPTH 210MM

MIN CABINET SIZE 600MM



CODE No. LG120U

INCLUDED ACCESSORIES





OPTIONAL ACCESSORIES (SEE PG 72)
02 13 25 26 63



ABEY LAGO 100U

OVERALL SINK SIZE L430MM X W450MM

BOWL DEPTH

MIN CABINET SIZE 500MM



CODE No. LG100U

INCLUDED ACCESSORIES





OPTIONAL ACCESSORIES (SEE PG 72)
02 13 25 26 63

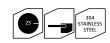
UNDERMOUNT

ABEY LAGO 80U

OVERALL SINK SIZE L230MM X W430MM

BOWL DEPTH

MIN CABINET SIZE 500MM



CODE No. LG80U

INCLUDED ACCESSORIES





ABEY **LAGO 200***

OVERALL SINK SIZE L840MM X W450MM

BOWL DEPTH 200MM | 200MM

MIN CABINET SIZE 900MM













ABEY LAGO 180*

OVERALL SINK SIZE L660MM X W450MM

BOWL DEPTH 5 160MM | L 200MM

MIN CABINET SIZE 700MM



CODE No. LG180

INCLUDED ACCESSORIES





OPTIONAL ACCESSORIES (SEE PG 72)
02 13 25 26





INSET

ABEY LAGO 100

OVERALL SINK SIZE L430MM X W450MM

BOWL DEPTH

MIN CABINET SIZE





CODE No.

LG100



OPTIONAL ACCESSORIES (SEE PG 72)
02 13 25 26

Designed and manufactured to the world's highest quality specifications, Abey's Kitchen Collection offers inspirational, stylish and timeless products, and brings the latest in design and technology to Australia from around the world.

Our range is a result of consistent and on-going product development with a focus on innovation and quality. Part of our offering is the largest range of kitchen sinkware and tapware in Australia.



ABEY

NUQUEEN THE DAINTREE

OVERALL SINK SIZE L794MM X W457MM

UNDERMOUNT

BOWL DEPTH 190MM | 190MM

MIN CABINET SIZE 900MM







UNDERMOUNT

ABEY NUQUEEN THE BRISBANE*

OVERALL SINK SIZE L692MM X W458MM

BOWL DEPTH S 180MM | L 200MM

MIN CABINET SIZE 800MM



CODE No. INCLUDED Q180U **ACCESSORIES**

CODE No.

INCLUDED





OPTIONAL ACCESSORIES (SEE PG 72)
01 08 28 29 63

UNDERMOUNT

ABEY NUQUEEN THE HAWKSBURY

OVERALL SINK SIZE L408MM X W458MM

BOWL DEPTH 200MM

MIN CABINET SIZE 500MM



INCLUDED CODE No. O100U **ACCESSORIES**





OPTIONAL ACCESSORIES (SEE PG 72)



INSET

ABEY NUQUEEN THE DAINTREE*

OVERALL SINK SIZE L796MM X W475MM

BOWL DEPTH 200MM | 200MM MIN CABINET SIZE 900MM



INCLUDED

CODE No.

Q200

ACCESSORIES





OPTIONAL ACCESSORIES (SEE PG 72)
01 08 28 29

INSET

CODE No. **ABEY** NUQUEEN THE BRISBANE'

OVERALL SINK SIZE L696MM X W475MM

BOWL DEPTH S 180MM | L 200MM MIN CABINET SIZE



INCLUDED **ACCESSORIES**





OPTIONAL ACCESSORIES (SEE PG 72)

INSET

ABEY NUQUEEN THE HAWKSBURY

OVERALL SINK SIZE L406MM X W466MM

BOWL DEPTH

MIN CABINET SIZE













OVERALL SINK SIZE L1160MM X W440MM

BOWL DEPTH 190MM | 190MM MIN CABINET SIZE 800MM





OPTIONAL ACCESSORIES (SEE PG 72)

02 07 23 24 40 41

ABEY LUGANO 460DU

OVERALL SINK SIZE L1160MM X W440MM

BOWL DEPTH S 190MM | L 210MM MIN CABINET SIZE 900MM



CODE No. ST460DU



OPTIONAL ACCESSORIES (SEE PG 72)
02 07 23 24 40 41

ABEY LUGANO 460SU

OVERALL SINK SIZE L960MM X W440MM

BOWL DEPTH 210MM MIN CABINET SIZE 600MM



CODE No. ST460SU



OPTIONAL ACCESSORIES (SEE PG 72)
02 07 23 24 40 41



ABEY | ABEY KITCHEN COLLECTION ABEY KITCHEN COLLECTION | ABEY 41

PIAZZA RANGE

Our Piazza Finishes are achieved using a process called "Physical Vapor Deposition" (PVD). There are three stages to this process.

Firstly, the stainless steel used to manufacture the sinks surface is shot-peened to create a harder and more durable surface that is both scratch resistant and impact-resistant.

Once this is completed, a Titanium Oxide Coating is deposited on the surface of the sink as a pure metal coating. This process transfers the titanium at a molecule level providing an extremely hardwearing coloured layer. Lastly, a nano-resin layer of hydrophobic active substance provides a long lasting, ultra-thin, durable and easy-to-clean surface.



ABEY PIAZZA 340

OVERALL SINK SIZE L390MM X W445MM

BOWL DEPTH 200MM

MIN CABINET SIZE



CODE No. INCLUDED CR340BP **ACCESSORIES** CR340CO CR340G

INCLUDED

INCLUDED

ACCESSORIES

ACCESSORIES





NEW

ABEY PIAZZA 340D

OVERALL SINK SIZE L758MM X W445MM

BOWL DEPTH 200MM | 200MM MIN CABINET SIZE

CODE No.

CR340DBP

CR340DCO CR340DG

CODE No.

CR500BP

CR500CO CR500G







ABEY PIAZZA 500

OVERALL SINK SIZE L545MM X W445MM

BOWL DEPTH

MIN CABINET SIZE





OPTIONAL ACCESSORIES (SEE PG 72) 02 10 24 40 41

ABEY PIAZZA 500D

OVERALL SINK SIZE L889MM X W445MM

BOWL DEPTH 200MM | 200MM







MIN CABINET SIZE





OVERALL SINK SIZE L770MM X W445MM

BOWL DEPTH 200MM MIN CABINET SIZE 900MM



CODE No. INCLUDED
CR720 ACCESSOR





OPTIONAL ACCESSORIES (SEE PG 72)
02 10 24 40 41

ABEY PIAZZA 340

OVERALL SINK SIZE L390MM X W445MM

BOWL DEPTH 200MM MIN CABINET SIZE 500MM



CODE No. INCLUDED
CR340 ACCESSORIES





OPTIONAL ACCESSORIES (SEE PG 72)
02 10 24 40 41 56

ABEY PIAZZA 540

OVERALL SINK SIZE L590MM X W445MM

BOWL DEPTH 200MM MIN CABINET SIZE 700MM





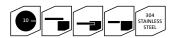


OPTIONAL ACCESSORIES (SEE PG 72)
02 10 24 40 41

ABEY PIAZZA 500D

OVERALL SINK SIZE L889MM X W445MM

BOWL DEPTH 200MM | 200MM MIN CABINET SIZE 1000MM



CODE No. INCLUDED
CR500D ACCESSORI





OPTIONAL ACCESSORIES (SEE PG 72)
02 10 24 40 41

ABEY PIAZZA 340D

OVERALL SINK SIZE L758MM X W445MM

BOWL DEPTH 200MM | 200MM MIN CABINET SIZE 800MM



CODE No. CR340D













ABEY PIAZZA PLUS 340D

OVERALL SINK SIZE L723MM X W450MM

BOWL DEPTH 215MM | 215MM

MIN CABINET SIZE 800MM






INCLUDED **ACCESSORIES**









ABEY PIAZZA PLUS 700

OVERALL SINK SIZE L740MM X W450MM

BOWL DEPTH 215MM

MIN CABINET SIZE 800MM





INCLUDED **ACCESSORIES**







OPTIONAL ACCESSORIES (SEE PG 72)
21 31 43

ABEY PIAZZA PLUS 500

OVERALL SINK SIZE L540MM X W450MM

BOWL DEPTH

MIN CABINET SIZE 600MM











OPTIONAL ACCESSORIES (SEE PG 72)
21 31 43



OVERALL SINK SIZE L380MM X W450MM

BOWL DEPTH

MIN CABINET SIZE





CODE No. INCLUDED ACCESSORIES





ABEY 316 MARINE GRADE STAINLESS STEEL

An Alfresco area would not be complete without a Sink and Kitchen Mixer that can stand the elements. Abey has created a range of 316 Marine Grade Stainless Steel Sinks and Kitchen Mixers which are functional a swell as inspirational.

Marine Grade Stainless Steel 316, due to the presence of molybdenum, is considerably more resistant to corrosive environments than the standard 304 stainless you will find in many indoor kitchen sinks and tapware. Marine Grade 316 is appropriate and suitable for sea water environments, coastal and marine applications. Because of its greater resistance to oxidation, it is the only choice for an alfresco area.



ABEY 316 STAINLESS STEEL **ALFRESCO SINK 340***

OVERALL SINK SIZE L380MM X W440MM

BOWL DEPTH

MIN CABINET SIZE





OPTIONAL ACCESSORIES (SEE PG 72)



ABEY **316 STAINLESS STEEL ALFRESCO SINK 540***

OVERALL SINK SIZE L580MM X W440MM

BOWL DEPTH

MIN CABINET SIZE





OPTIONAL ACCESSORIES (SEE PG 72)



ABEY **316 STAINLESS STEEL ALFRESCO SINK 700***

OVERALL SINK SIZE L740MM X W440MM

BOWL DEPTH

MIN CABINET SIZE





OPTIONAL ACCESSORIES (SEE PG 72)



SCHOCK 316 STAINLESS STEEL **CONOS PRO** KITCHEN TAP MIXER

CODE No. 528006

5 STAR, 6L/MIN WELS REGISTRATION #T33133



SCHOCK 316 STAINLESS STEEL LAIOS **KITCHEN MIXER**

CODE No. 517000 4 STAR, 6.5L/MIN WELS REGISTRATION #T33135

SCHOCK 316 STAINLESS STEEL LAIOS PULL OUT KITCHEN **MIXER CODE No.** 517120

5 STAR, 6L/MIN WELS REGISTRATION #T33134

ABEY EURONOX 100

OVERALL SINK SIZE L860MM X W500MM

BOWL DEPTH 175MM

MIN CABINET SIZE 500MM



CODE No. EUA100L EUA100R

NOTE. L Indicates left bowl positioning. R Indicates right bowl positioning.



OPTIONAL ACCESSORIES (SEE PG 72) 01 08 23 28 29

ABEY ENTRY 100+

OVERALL SINK SIZE L840MM X W435MM

BOWL DEPTH 165MM

MIN CABINET SIZE 500MM



CODE No. PR100L+ PR100R+

NOTE. L Indicates left bowl positioning. R Indicates right bowl positioning.



OPTIONAL ACCESSORIES (SEE PG 72)

ABEY EURONOX 125

OVERALL SINK SIZE L1020MM X W500MM

BOWL DEPTH 5 125MM | L 175MM

MIN CABINET SIZE 600MM



CODE No. EUA125L EUA125R

NOTE. L Indicates left bowl positioning. R Indicates right bowl positioning.



OPTIONAL ACCESSORIES (SEE PG 72)
01 08 23 28 29



OVERALL SINK SIZE L1080MM X W480MM

BOWL DEPTH 165MM | 165MM MIN CABINET SIZE 700MM



CODE No. EN175L EN175R

NOTE. L Indicates left bowl positioning. R Indicates right bowl positioning.



OPTIONAL ACCESSORIES (SEE PG 72)



ABEY EURONOX 180

OVERALL SINK SIZE L1160MM X W500MM

BOWL DEPTH

MIN CABINET SIZE 800MM



CODE No. EUA180L EUA180R

NOTE. L Indicates left bowl positioning. R Indicates right bowl positioning.



OPTIONAL ACCESSORIES (SEE PG 72) 01 08 23 28 29

ABEY ENTRY 180

OVERALL SINK SIZE L1080MM X W480MM

BOWL DEPTH 165MM | 165MM MIN CABINET SIZE



CODE No. EN180L EN180R

NOTE. L Indicates left bowl positioning. R Indicates right bowl positioning.



OPTIONAL ACCESSORIES (SEE PG 72)



ABEY ENTRY 100

OVERALL SINK SIZE L840MM X W480MM

BOWL DEPTH

MIN CABINET SIZE



CODE No.

EN100L



OPTIONAL ACCESSORIES (SEE PG 72)



OVERALL SINK SIZE L1140MM X W480MM

BOWL DEPTH

MIN CABINET SIZE



NOTE. L Indicates left bowl positioning. R Indicates right bowl positioning.

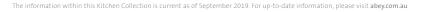
CODE No.

EN200L

EN200R













OVERALL SINK SIZE L874MM X W145MM

BOWL DEPTH 203-217MM

MIN CABINET SIZE



CODE No. PSA900

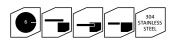


ABEY PREPARATION ISLAND **CANALE SLIM PSA1200**

OVERALL SINK SIZE L1155MM X W145MM

BOWL DEPTH

MIN CABINET SIZE



CODE No. PSA1200





SCHOCK BAR EURO ER100



CODE No. ER-100B ONYX ER-100W ALPINA ER-100C CONCRETE ER-100CR CROMA

OVERALL SINK SIZE 435MM ROUND BOWL DEPTH 200MM

MIN CABINET SIZE



THE YARRA PR6



BOWL DEPTH 185MM MIN CABINET SIZE 500MM

OVERALL SINK SIZE 450MM ROUND

CODE No

PR6



ABEY BAR BS2



OVERALL SINK SIZE L370MM X W450MM

BOWL DEPTH 160MM

CODE No. BS2

MIN CABINET SIZE 500MM





OVERALL SINK SIZE L360MM X W360MM BOWL DEPTH 160MM

CODE No. BS1

MIN CABINET SIZE 450MM









CODE No. LT100 LT100B (WITH OVERFLOW)

OVERALL SINK SIZE L390MM X W450MM **BOWL DEPTH**

MIN CABINET SIZE

CODE No. LT70

LT70A (WITH BYPASS)

OVERALL SINK SIZE L726MM X W500MM

MIN CABINET SIZE

& OVERFLOW)

BOWL DEPTH

800MM

LT70B (WITH OVERFLOW) LT70C (WITH BYPASS



ABEY LAUNDRY THE LATROBE LT70



ABEY LAUNDRY LT120



OVERALL SINK SIZE L470MM X W450MM

(WITH OVERFLOW)

CODE No.

LT120 LT120B

BOWL DEPTH

MIN CABINET SIZE



ABEY LAUNDRY THE DOUBLE LEICHARDT LT45D



LT45D LT45DA (WITH BYPASS) LT45DB (WITH OVERFLOW) LT45DC (WITH BYPASS & OVERFLOW)

OVERALL SINK SIZE L860MM X W510MM BOWL DEPTH 260MM | 260MM MIN CABINET SIZE





ABEY LAUNDRY THE LODDEN PR45





CODE No.

PR45 PR45A (WITH BYPASS) PR45B (WITH OVERFLOW)
PR45C (WITH BYPASS & OVERFLOW)

OVERALL SINK SIZE L600MM X W500MM

BOWL DEPTH

MIN CABINET SIZE

ABEY LAUNDRY THE LEICHARDT LT45

304 STAINLESS STEEL



OVERALL SINK SIZE L509MM X W471MM

L145 LT45A (WITH BYPASS) LT45B (WITH OVERFLOW) LT45C (WITH BYPASS & OVERFLOW)

BOWL DEPTH

CODE No

MIN CABINET SIZE 600MM

ABEY LAUNDRY THE LEICHARDT LTS45







CODE No.

LTS45A (WITH BYPASS) LTS45B (WITH OVERFLOW) LTS45C (WITH BYPASS & OVERFLOW)

OVERALL SINK SIZE L456MM X W522MM

BOWL DEPTH

MIN CABINET SIZE

ABEY LAUNDRY THE LEICHARDT LTS45UX





LTS45UX LTS45UB (WITH OVERFLOW)



BOWL DEPTH

MIN CABINET SIZE

NEW

SCHOCK LAUNDRY VIRTUS VN100XL



CODE No. VN-100XLB ONYX VN-100XLW ALPINA VN-100XLC CONCRETE VN-100XLCR CROMA CRISTALITEO"

OVERALL SINK SIZE L838MM X W530MM BOWL DEPTH 240MM

MIN CABINET SIZE 900MM



ABEY LAUNDRY THE HUNTER AL100



CODE No. AL100 AL100A (WITH BYPASS)

OVERALL SINK SIZE L406MM X W466MM BOWL DEPTH

MIN CABINET SIZE

ABEYPACKAGES

ABEY LUCIA 190



FLUSHMOUNT OR UNDERMOUNT L608MM X W440MM

LUA190T5

Includes sink,

cutting board.

LUA190T2

Includes sink, cutting board, drainer tray with 3K1 pin lever mixer

LUA190T

board, drainer tray



Includes sink, cutting with SK5 goose neck



FLUSHMOUNT

OR UNDERMOUNT

LUA221T5

Includes sink,

cutting board,

drainer tray with 2k1

square neck mixer

ABEY LUCIA 200



FLUSHMOUNT OR UNDERMOUNT L724MM X W440MM

LUA200T5

Includes sink

LUA200T

Includes sink, drainer tray with 2K1 square neck mixer 3K1 pin lever mixer

LUA200T2 Includes sink, cutting cutting board, board, drainer tray drainer tray with with SK5 goose neck pull out mixer



cutting board, drainer tray with 2K1 square neck mixer



ABEY MONTEGO 360D





MOA360DT

Includes sink cutting board, drainer tray with side 3K2 lever mixer

MOA360DT2

Includes sink, cutting board, drainer tray with 3K4 goose neck side lever mixer

MOA360DT3 Includes sink cutting board,

drainer tray with 3K6 side lever mixer

Includes sink cutting board drainer tray with SK5-AV

FLUSHMOUNT

OR UNDERMOUNT

kitchen mixer

MOA360DT4

0

MONTEGO 420D

MOA420DT MOA420DT2 Includes sink Includes sink, cutting board, drainer tray with 3K2 side lever mixer

ABEY

cutting board, drainer tray with 3K4 goose neck lever mixer

Includes sink. cutting board, drainer tray with 3K6 side

MOA420DT3

FLUSHMOUNT

OR UNDERMOUNT

L775MM X W450MM

Includes sink. cutting board, kitchen mixer

MOA420DT4

NEW





ABEY LUCIA 221



1769MM X W440MM

LUA221T

Includes sink, cutting board, drainer tray with 3k1 pin lever mixer

Includes sink, cutting board, drainer tray with sk5 goose neck pull out mixer

LUA221T2





ABEY ALFRESCO 340



INSET, FLUSHMOUNT OR UNDERMOUNT L380MM X W440MM

FRA340T

Includes Sink, Drainer Tray with 316 Stainless Steel Mixer 517000

FRA340T2 Includes Sink, Drainer Tray with 316 Stainless Steel Pull Out Mixer 517120





ABFY **ALFRESCO 540**



L580MM X W440MM

FRA540T

Includes Sink, Drainer Tray with 316 Stainless Steel Mixer 517000

FRA540T2 Includes Sink, Drainer Tray with 316 Stainless Steel Pull Out Mixer 517120



ABFY ALFRESCO 700



FLUSHMOUNT OR UNDERMOUNT L740MM X W440MM

FRA700T

Includes Sink, Drainer Tray with 316 Stainless Steel Mixer 517000

FRA700T2 Includes Sink, Drainer Tray with 316 Stainless Steel Pull Out Mixer 517120









ABEYPACKAGES

SCHOCK TYPOS TD100

TD100TB

TD100TC

Includes sink and

Includes sink and

ISA mixer in Onyx



L860MM X W500MM

SCHOCK

TYPOS TD200



Includes sink and ISA mixer in Croma



TD100TCR



SCHOCK **FORMHAUS FD100**

0



FLUSHMOUNT OR UNDERMOUNT L860MM X W500MM







FLUSHMOUNT OR UNDERMOUNT L1160MM X W500MM



Includes sink, cutting board, dish drainer with ISA mixer in Onyx

FD100LW Includes sink, cutting board. dish drainer with ISA mixer in White





FD200LB

Includes sink, cutting board, dish drainer with ISA mixer in Onyx



FD200LW







SCHOCK **TYPOS TN200**



UNDERMOUNT L860MM X W500MM



TN100TB Includes sink and ISA mixer in Onyx

TN100TC Includes sink and ISA mixer in Concrete





CHAMBORD **CLOTAIRE-1W**



INSET OR UNDERMOUNT L595MM X W500MM





CLOTAIRE-1WTBN Includes sink and Provincial mixer in Brushed Nickel





in Bronze



CHAMBORD **CLOTAIRE-2W**







CLOTAIRE-2WTBN Includes sink and Provincial pull out mixer in Brushed Nickel



CLOTAIRE-2WTBR Includes sink and Provincial pull out

INSET OR

UNDERMOUNT

L800MM X W500MM



mixer in Bronze

CHAMBORD **CLOTAIRE 3W**



L898MM X W660MM













CLOTAIRE-3WTBR

Includes sink and

COMING SOON

UNDERMOUNT

NEW

ABEYPACKAGES

Abey's quality sink packages include our popular sink designs, your choice of kitchen mixer as well as a chopping board and drainer tray.

ABEY LAGO 200U



LG200UT Includes sink, cutting board, drainer tray with 3K1 standard mixer.

Includes sink, cutting board, drainer tray with SK5 Gooseneck



LG200UT2

with 2K1 square neck mixer.



LG200UT5 Includes sink, cutting board, drainer tray



pull out mixer.

LG180UT2

Includes sink, cutting Includes sink, cutting board, drainer tray with 2K1 square with SK5 gooseneck



ABFY

LG180UT

ABFY

NUQUEEN 180U

Includes sink, cutting

3K1 standard mixer.

board, drainer tray with

LAGO 180U



UNDERMOUNT L660MM X W450MM

LG180UT5

board, drainer tray



ABEY LAGO 200



LG200T2

Includes sink, cutting board, drainer tray with 3K1 standard mixer.

LG200T







ABEY LAGO 180



LG180T5

L660MM X W450MM

LG180T

ABEY

Includes sink, cutting board, drainer tray with 3K1 standard mixer.



LG180T2

Includes sink, cutting pull out mixer.



Includes sink, cutting board, drainer tray with 2K1 square neck mixer.



NUQUEEN 180



ABFY NUQUEEN 200U



Q200UT Q200UT2

Includes sink, cutting board, drainer tray with

Includes sink, cutting board, drainer tray 3K1 standard mixer. with SK5 gooseneck pull out mixer.







UNDERMOUNT L794MM X W457MM



Q200UT5

Includes sink, cutting board, drainer tray with 2K1 square neck mixer.





O180UT2

pull out mixer.

Includes sink, cutting

board, drainer tray

with SK5 gooseneck

Q180UT5

UNDERMOUNT

L692MM X W458MM

Includes sink, cutting board, drainer tray with 2K1 square neck mixer.





ABEY NUQUEEN 200



O200T

Includes sink, cutting board, drainer tray with 3K1 standard mixer.



Includes sink, cutting board, drainer tray with SK5 gooseneck pull out mixer.





L796MM X W475MM

L840MM X W450MM

LG200T5

neck mixer.

Includes sink, cutting

board, drainer tray

with 2K1 square



O200T5

Includes sink, cutting board, drainer tray with 2K1 square neck mixer.



Includes sink, cutting board, drainer tray with 3K1 standard mixer.

O180T

Q180T2

Includes sink, cutting board, drainer tray with SK5 gooseneck pull out mixer.





O180T5

Includes sink, cutting board, drainer tray with 2K1 square neck mixer.

L696MM X W475MM







GESSICOLIFCTION

As a genuine Italian company, Gessi focuses on uncompromising craftsmanship, and a new style of living with designs that are to be experienced, not just admired. Everything Gessi creates, and every process involved in the creation, considers the environment in which we live in and the environment in which the product resides. This is one of the many reasons Gessi is actively sought after by architects, interior designers and creatives for not only their work space, but also their private residences, hotels and even yachts. Gessi is committed to designing innovatively using state-of-the-art technology, while also having a low environmental impact. They excel at creating sharp design and finishes, while using the highest quality material and meticulous Italian workmanship.







GLOSS

GLOSS

GLOSS















GESSI JUST **PULL OUT** COLOUR MIXER 5 STAR FLOW RATE 5.0/L MIN

WELS REGISTRATION #T28824 MADE IN ITALY





CODE No.

GESSI OUADRO HI-TECH PULL OUT **DUAL SPRAY** MIXER

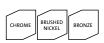
5 STAR FLOW RATE 5.0/L MIN WELS REGISTRATION #T30964 MADE IN ITALY







WELS REGISTRATION #T30053 MADE IN ITALY





CODE No.







4 STAR FLOW RATE 6.5/L MIN WELS REGISTRATION #T09381 MADE IN ITALY



13193BN BRUSHED NICKEL



OXYGENE PULL OUT KITCHEN MIXER

MADE IN ITALY



GESSI

5 STAR FLOW RATE 6.0/L MIN WELS REGISTRATION #T25408



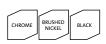
CODE No. 20573 CHROME 20573BN BRUSHED NICKEL



NEW

GESSI EMPORIO KITCHEN MIXER

4 STAR FLOW RATE 7 0/I MIN WELS REGISTRATION #T32105 MADE IN ITALY



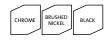
CODE No. 17175 CHROME 17175BN BRUSHED NICKEL 17175B BLACK



NEW GESSI

EMPORIO PULL OUT DUAL SPRAY KITCHEN MIXER

5 STAR FLOW RATE 5.0/L MIN WELS REGISTRATION #T32118 MADE IN ITALY



CODE No. 17177 CHROME 17177BN BRUSHED NICKEL 17177B BLACK SPOUT



GESSI EMPORIO CONCEALED **PULL OUT** KITCHEN MIXER

5 STAR FLOW RATE 6.0/L MIN WELS REGISTRATION #T30088 MADE IN ITALY



CODE No. 17153 CHROME 17153BN BRUSHED NICKEL 17153B BLACK



GESSI EMPORIO PULL OUT KITCHEN MIXER

4 STAR FLOW RATE 7.5/L MIN WELS REGISTRATION #T24574 MADE IN ITALY





GESSI EMPORIO KITCHEN MIXER

5 STAR FLOW RATE 6.0/L MIN WELS REGISTRATION #T25439 MADE IN ITALY



CODE No. 17072 CHROME 17072BN BRUSHED NICKEL



GESSI EMPORIO PULL OUT KITCHEN MIXER

4 STAR FLOW RATE 7.5/L MIN WELS REGISTRATION #T25575 MADE IN ITALY



CODE No. 17073 CHROME 17073BN BRUSHED NICKEL



GESSI EMPORIO KITCHEN MIXER

4 STAR FLOW RATE 7.5/L MIN WELS REGISTRATION #T25426



GESSI

MADE IN ITALY

CHROME

EMPORIO

PULL OUT

(DUAL SPRAY)

5 STAR FLOW RATE 6.0/L MIN

WELS REGISTRATION #T31062

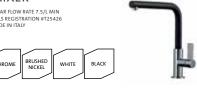
KITCHEN MIXER

BRUSHED

NICKEL

WHITE

CODE No. 17051 CHROME 17051BN BRUSHED NICKEL 17051W WHITE SPOUT 17051B BLACK SPOUT



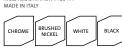
CODE No.

37064 CHROME 37064BN BRUSHED NICKEL 37064W WHITE SPOUT

37064B BLACK SPOUT

GESSI EMPORIO PULL OUT KITCHEN MIXER

5 STAR FLOW RATE 6.0/L MIN WELS REGISTRATION #T25477



CODE No. 17053 CHROME 17053BN BRUSHED NICKEL 17053B BLACK SPOUT



GESSI EMPORIO PULL OUT DUAL FUNCTION SPRAY KITCHEN MIXER

5 STAR FLOW RATE 6.0/L MIN WELS REGISTRATION #T30051 MADE IN ITALY



CODE No. 23543 CHROME 23543BN BRUSHED NICKEL



The information within this Kitchen Collection is current as of September 2019. For up-to-date information, please visit abey.com.au

The information within this Kitchen Collection is current as of September 2019. For up-to-date information, please visit abey.com.au

ARMANDOVICARIO COLLECTION

Located in Gozzano, Italy, Armando Vicario are renowned for their modern design and high-quality kitchen tapware. Their products have been selling for over 40 years, and have consistently used professionalism, experience and constant engagement to produce high-quality taps for a modern design and reliable "Made in Italy" mark. Sleek, simple and stylish — the Armando Vicario range displays European elegance that is designed to last and to impress.

Their well-articulated product range starts from modern single lever mixers in a young and functional design, to the most classic old time pieces.















CODE No. PALAIS CHROME PALAIS-BN BRUSHED NICKEL

PALAIS-BR BRONZE

CODE No.

400674 CHROME









CODE No. 2050C CHROME ARMANDO **VICARIO** 2050BN BRUSHED NICKEL 2050BR BRONZE SINGLE LEVER KITCHEN MIXER

4 STAR FLOW RATE 7.5/L MIN WELS REGISTRATION #T25595 FINISHES WELS REGISTRATION #T25595(V) MADE IN ITALY





ARMANDO 400160 CHROME 400160BN BRUSHED NICKEL 400160BR BRONZE VICARIO **PROVINCIAL EXPOSED**

3 STAR FLOW RATE 9.0/L MIN WELS REGISTRATION #T26558 FINISHES WELS REGISTRATION #T26558(V) MADE IN ITALY

BREECH SET





PALAIS 4 STAR FLOW RATE 7.5/L MIN CHROME WELS REGISTRATION #T25199 FINISHES WELS REGISTRATION #T25199(V) MADE IN ITALY

ARMANDO

PROVINCIAL

VICARIO



ARMANDO **VICARIO PROVINCIAL** SINGLE LEVER KITCHEN MIXER WITH PULL OUT

5 STAR FLOW RATE, 6.0L/MIN CHROME WELS REGISTRATION #T31039 FINISHES WELS REGISTRATION #T31039(V) MADE IN ITALY



BRUSHED NICKEL BRONZE



NEW

ARMANDO VICARIO **PROVINCIAL** MIXER WITH **SPRAY**

5 STAR FLOW RATE 5.0/L MIN CHROME WELS REGISTRATION #T32658 FINISHES WELS REGISTRATION #T32658(V) MADE IN ITALY



CODE No. 400073 CHROME 400073BN BRUSHED NICKEL 400073BR BRONZE



GARETHASHTONCOLLECTION

Gareth Ashton captures the essence of global design. Its range is built on the latest technologies, practices and solutions in the industry to ensure their customer a pleasurable kitchen experience with modern tapware. Using their unique heritage of innovation, Gareth Ashton continues to bring contemporary style into the homes and spaces of Australia. Today, Gareth Ashton offers not only kitchen tapware solutions, but also a complete bathroom look with toilets, basins, baths, showers and accessories.

They use a contemporary design of minimalism, sleek lines and a combination of organic and angular shapes — Gareth Ashton is, and always will be, a perfect addition to any modern kitchen space.















GARETH ASHTON LUCIA (3K2







GARETH **ASHTON** CONIC 5K1 C (LED)

5 STAR FLOW RATE 6.0/L MIN WELS REGISTRATION #T25317





GARETH **ASHTON** CONIC 5K2 (CONCEALED PULL OUT)

5 STAR FLOW RATE 6.0/L MIN WELS REGISTRATION #T26148





GARETH **ASHTON** CONIC 5K1

4 STAR FLOW RATE 7.5/L MIN WELS REGISTRATION #T25318



CODE No. 5K1 CHROME



ABEY MALIBU P

4 STAR FLOW RATE 7.0/L MIN WELS REGISTRATION #T25890



CODE No. MALIBUP CHROME

ABEY MIXMASTER

3 STAR FLOW RATE 8.0/L MIN WELS REGISTRATION #T17036



ABEY

SPRAY)

MIXMASTER

4 STAR FLOW RATE 6.5/L MIN WELS REGISTRATION #T17145

(PULL OUT



CODE No.



CODE No. MPOSM CHROME



ABEY DISABLED MIXER



ABEY **MIXMASTER** 35

4 STAR FLOW RATE 7.5/L MIN WELS REGISTRATION #T17035





CODE No. MK1 CHROME





4 STAR FLOW RATE 7.0/L MIN WELS REGISTRATION #T25889



CHROME



3 STAR FLOW RATE 8.0/L MIN WELS REGISTRATION #T17036(V)





ACCESSORIES





DR007 STAINLESS STEEL DISH RACK



DTA23 SCHOCK DRAIN TRAY



CNA-5-388 CONCERTINA 5 SECTION



ADT1 STAINLESS STEEL DRAIN TRAY



STAINLESS STEEL DRAIN TRAY



1CIVQ DRAIN TRAY



DT-05 STAINLESS STEEL DRAIN TRAY



1TRE B_FAST CUTTING BOARD



DTA08 DRAIN TRAY



SLCB SLIDING BAMBOO CUTTING BOARD



1TOF29 CUTTING BOARD WITH MAGNETS



CUTTING BOARD



CBB220 CUTTING BOARD



AQCB BAMBOO CUTTING BOARD



SBCB CUTTING BOARD



CBB210PZ BAMBOO CUTTING BOARD



CBB245 BAMBOO SMALL CUTTING BOARD



629064 BLACK GLASS CHOPPING BOARD



STAINLESS STEEL DRAINER



1VOF STAINLESS STEEL COLANDER



COA29 COLANDER



CBB386S CUTTING BOARD



LARGE BAMBOO CUTTING BOARD



629371RG TRIM KIT ROSE GOLD



629371BN TRIM KIT BRUSHED NICKEL



629373RG



629373BN TRIM KIT BRUSHED NICKEL



629018 EASY CARE CLEANING KIT



629019 EASY CARE BRIGHTENER
(SUITABLE FOR WHITE SINKS)



629309RG/629309BN TRIM KIT ROSE GOLD/BRUSHED NICKEL



629320RG/629320BN TRIM KIT ROSE GOLD/BRUSHED NICKEL



DG1 DRAIN GRID



DTA18-316 ALFRESCO DRAIN TRAY



629099 PRO CARE SET (SUITABLE FOR CRISTADUR SINKS)



CBB328 BAMBOO CUTTING BOARD



CNA-3-845 UNIVERSAL CONCERTINA



COA-53 STAINLESS STEEL COLANDER



CBFR182 UNIVERSAL 3 PIECE CUTTING BOARD





VICTORIA

Abey Head Office

57-81 Abey Rd

Cobblebank

Ph: 03 9747 7777

Selection Gallery

335 Ferrars St

Albert Park

Ph: 03 8696 4000

NEW SOUTH WALES

Selection Gallery

1E Danks St

Waterloo

Ph: 02 8572 8500

QUEENSLAND

Office

33–35 Blue Eagle Dr

Meadowbrook

Ph: 07 3440 5500

Selection Gallery

94 Petrie Tce

Brisbane

Ph: 07 3369 4777

NORTHERN TERRITORY

Ph: 1800 809 143

SOUTH AUSTRALIA

Ph: 1800 809 143

TASMANIA

Ph: 1800 809 143

WESTERN AUSTRALIA

Selection Gallery

12 Sundercombe St

Osborne Park

Ph: 08 9208 4500

APRII 2020



The information within this Kitchen Collection is current as of April 2020. For up-to-date information, please visit **abey.com.au**. Abey recommends sink cut outs to only be undertaken with the actual physical product as a guide.

INFORMATIONABEY

Abey's Selection Galleries specialise in showcasing the latest trends and designs from Italy. With a large range on offer, you can create a Kitchen that is tailored to your taste whilst displaying the latest in European styling. With a qualified design team to assist you, immerse yourself in the selection process at one of our galleries today.