





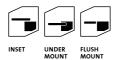
# **A B E Y** A U S T R A L I A

ABEY AUSTRALIA IS AN AUSTRALIAN-BASED FAMILY BUSINESS WITH MORE THAN 60 YEARS' EXPERIENCE. FOR 25 YEARS, ABEY HAS BEEN RECOGNISED AS ONE OF THE LEADERS IN THE AUSTRALIAN KITCHEN AND BATHROOM INDUSTRY, MANUFACTURING AND DISTRIBUTING MORE THAN 3000 PRODUCTS THROUGHOUT AUSTRALASIA. THE ABEY RANGE FOCUSES ON INNOVATIVE SOLUTIONS, EFFICIENT TECHNOLOGIES AND PRACTICES, AND OUTSTANDING DESIGN. IN RECENT YEARS, ABEY HAS BECOME THE COMPANY OF FIRST-CALL FOR THE BEST EUROPEAN DESIGN AND INNOVATION IN THE AUSTRALASIAN KITCHEN AND BATHROOM MARKET.



### LEGEND

SINK INSTALLATION



SINK & TAP MATERIALS



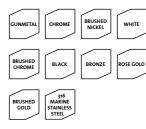
#### SCHOCK SINK FINISHES



SINK BOWL RADIUS (MM)











# **S C H O C K** C O L L E C T I O N

**SCHOCK** was established in 1924 and took the world by storm with the creation of the first granite sink, which to this day continues to be manufactured in Germany. The quality German engineered sinkware has been created using state-of-the art composite Nanogranite<sup>®</sup> materials.

It offers exceptional strength and durability, stain resistance and inert, antibacterial properties. The SCHOCK range includes 90 patents and over 200 sink models, in various colours and finishes. You can expect the material technology to be impact and stain resistant, heat resistant, food safe and also offer a dirt repellent effect. SCHOCK sinks are created to last and to leave the surface free of odour.

### **CRISTADUR®**

CRISTALITE CO®



3







OVERALL SINK SIZE L860MM X W500MM

**BOWL DEPTH** 195MM | 195MM MIN CABINET SIZE

CODE No. N200B MAGMA N200S STONE N200W POLARIS N200BZ BRONZE

### **CRISTADUR®**



 OPTIONAL ACCESSORIES (SEE PG 56)

 01
 03
 23
 37
 53
 48
 49





NEW

### SCHOCK WEMBLEY WD200

OVERALL SINK SIZE L1160MM X W510MM

BOWL DEPTH 200MM MIN CABINET SIZE

CODE No.

WD200MD DIVE WD200MC CLIFF WD200MP PEARL WD200B MAGMA WD200S STONE WD200W POLARIS WD200BZ BRONZE





OPTIONAL ACCESSORIES (SEE PG 56) 01 23 53











### SCHOCK EURO ER100

OVERALL SINK SIZE 435MM ROUND

BOWL DEPTH 200MM MIN CABINET SIZE



CODE No. ER-100B ONYX ER-100W ALPINA ER-100C CONCRETE ER-100CR CROMA













## CHAMBORDCOLLECTION

Over the course of history, France has become synonymous with rich culture and strong heritage which is embodied through the spirit of **Chambord**. The desire for beautiful French craftsmanship is expressed through each product, from design to manufacturing and from raw materials to the finished product. Chambord have been using the same techniques, precision and pride since 1896. Bringing their product into your kitchen, you are bringing a piece of history and prestige.

These kitchen sinks are made with ceramic, which is an ideal material for the kitchen. It's easy to clean, insensitive to temperature and effortlessly hygienic. Chambord sinks are statement as well as an object of utility at home in the grandest of kitchens.









# "The spirit of **Chambord** has become synonymous with rich culture and strong heritage."

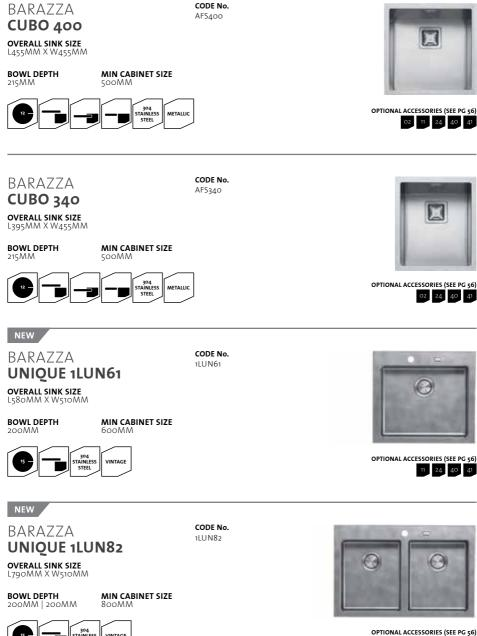


### BARAZZACOLLECTION

Based in Santa Lucia di Piave in Northern Italy, **Barazza** has over 40 years experience in producing sinkware and appliances that give you the freedom to be creative with your cooking space. Synonymous with high performance and advanced design, Barazza will always produce high-quality Stainless Steel worktops, sinks and appliances, all of which are designed and manufactured in Italy.




24 40 41



CODE No.









LAB 90

OVERALL SINK SIZE L860MM X W510MM

BOWL DEPTH 248MM MIN CABINET SIZE



**CODE No.** 1LLB90



DETAILS OF TAP (SEE PG 46)

BARAZZA LAB 60 CODE No. 1LLB60

OVERALL SINK SIZE

BOWL DEPTH 248MM MIN CABINET SIZE





DETAILS OF TAP (SEE PG 46)

### BARAZZA EASY 2

CODE No. EASY2



OVERALL SINK SIZE



MIN CABINET SIZE





CODE No. EASY1

OVERALL SINK SIZE

BOWL DEPTH 215MM MIN CABINET SIZE





OPTIONAL ACCESSORIES (SEE PG 56)

**OPTIONAL ACCESSORIES (SEE PG 56)** 

02 19 23 40 41



### EASY 200

OVERALL SINK SIZE L1160MM X W500MM

BOWL DEPTHMIN CABINET SIZE215MM | 215MM900MM



CODE No. EASY200L EASY200R

NOTE L Indicates left bowl positioning. R Indicates right bowl positioning.



OPTIONAL ACCESSORIES (SEE PG 56) 02 19 23 40 41

BARAZZA

OVERALL SINK SIZE L860MM X W500MM

BOWL DEPTH 215MM MIN CABINET SIZE



CODE No. EASY100L EASY100R

NOTE L Indicates left bowl positioning. R Indicates right bowl positioning.







### BARAZZA MOOD 1LMD91

OVERALL SINK SIZE L860MM X W510MM

BOWL DEPTH 200MM MIN CABINET SIZE



CODE No. 1LMD91L 1LMD91R

NOTE L Indicates left bowl positioning. R Indicates right bowl positioning.



# BARAZZA MOOD 1LMD12

OVERALL SINK SIZE L1160MM X W510MM

BOWL DEPTH 200MM | 200MM MIN CABINET SIZE



CODE No. 1LMD12L 1LMD12R

NOTE L Indicates left bowl positioning. R Indicates right bowl positioning.





# BARAZZA<br/>B\_FAST 100

OVERALL SINK SIZE L860MM X W500MM

BOWL DEPTH 210MM





**CODE No.** BF100L BF100R

NOTE L Indicates left bowl positioning. R Indicates right bowl positioning.



OPTIONAL ACCESSORIES (SEE PG 56) 12 16 19 23

BARAZZA **B\_FAST 200** 

OVERALL SINK SIZE L1160MM X W500MM

BOWL DEPTH 210MM | 210MM MIN CABINET SIZE



**CODE No.** BF200L BF200R

NOTE L Indicates left bowl positioning. R Indicates right bowl positioning.



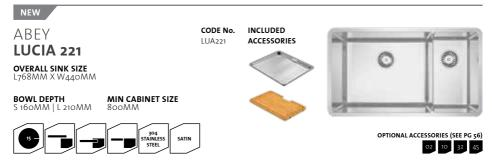


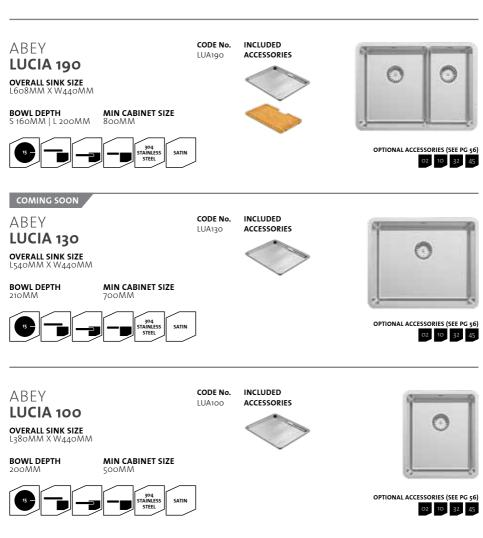
### **A B E Y** C O L L E C T I O N

Designed and manufactured to the world's highest quality specifications, the **Abey** Kitchen Collection offers inspirational, stylish and timeless products, and brings the latest in design and technology to Australia from around the world.

The Abey range is a result of consistent and on-going product development with a focus on innovation and quality. Part of our offering is the largest range of kitchen sinkware and tapware in Australia.







200MM | 200MM 800MM 304 STAINLESS SATIN STEEL

MIN CABINET SIZE

ABEY

BOWL DEPTH

LUCIA 200 OVERALL SINK SIZE L723MM X W440MM



CODE No.

LUA200

INCLUDED ACCESSORIES



**OPTIONAL ACCESSORIES (SEE PG 56)** 

02 10 32 45









NEW INSET

### ABEY LAGO PLUS 180

OVERALL SINK SIZE L1160MM X W500MM

 BOWL DEPTH
 MIN CABINET SIZE

 \$ 160MM | L 200MM
 700MM



CODE No.

LGP180L (WITH OVERFLOW) LGP180R (WITH OVERFLOW) **NOTE** 

L Indicates left bowl positioning. R Indicates right bowl positioning.

#### INCLUDED ACCESSORIES



OPTIONAL ACCESSORIES (SEE PG 56) 02 13 25 26

NEW INSET

### ABEY LAGO PLUS 120

OVERALL SINK SIZE L1020MM X W500MM

BOWL DEPTH 200MM MIN CABINET SIZE



#### CODE No.

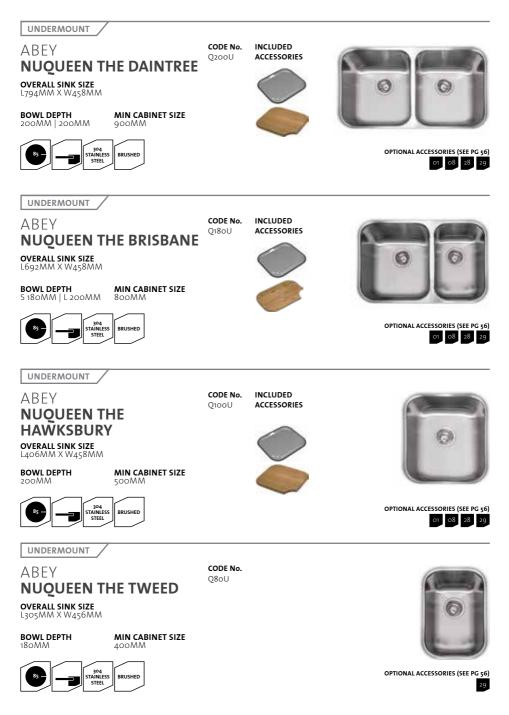
LGP120L (WITH OVERFLOW) LGP120R (WITH OVERFLOW) **NOTE** L Indicates left bowl positioning. R Indicates right bowl positioning.

INCLUDED ACCESSORIES











EEP NUQUEEN THE DAINTREE (Q20U)





CODE No. ST340DU

CODE No. ST460DU

OVERALL SINK SIZE L1160MM X W445MM

**BOWL DEPTH** 190MM | 190MM MIN CABINET SIZE 1200MM





ABEY LUGANO 460DU

OVERALL SINK SIZE L1160MM X W445MM

**BOWL DEPTH** S 190MM | L 210MM

ABEY

MIN CABINET SIZE 1200MM







OPTIONAL ACCESSORIES (SEE PG 56) 02 07 23 24 40 41











METALLIC

304 TAINLESS STEEL



### INSET

### ABEY LUGANO 340D

OVERALL SINK SIZE L1160MM X W500MM

BOWL DEPTH 190MM | 190MM MIN CABINET SIZE



**CODE No.** ST340DL ST340DR

NOTE. L Indicates left bowl positioning. R Indicates right bowl positioning.



INSET

### ABEY LUGANO 460D

OVERALL SINK SIZE L1160MM X W500MM

BOWL DEPTH MIN CABINET SIZE S 190MM | L 210MM S00MM



CODE No. ST460DL ST460DR

NOTE. L Indicates left bowl positioning. R Indicates right bowl positioning.





OPTIONAL ACCESSORIES (SEE PG 56) 02 07 23 24 40 41

INSET

### ABEY LUGANO 460S

OVERALL SINK SIZE L960MM X W500MM

BOWL DEPTH 210MM MIN CABINET SIZE



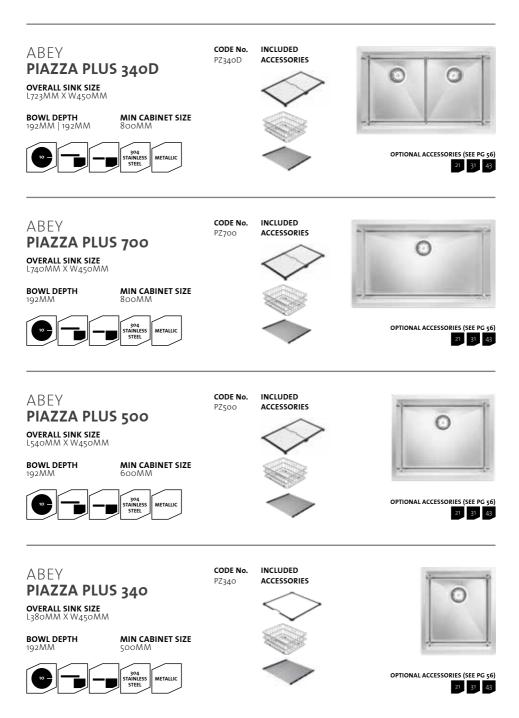
**CODE No.** ST460SL

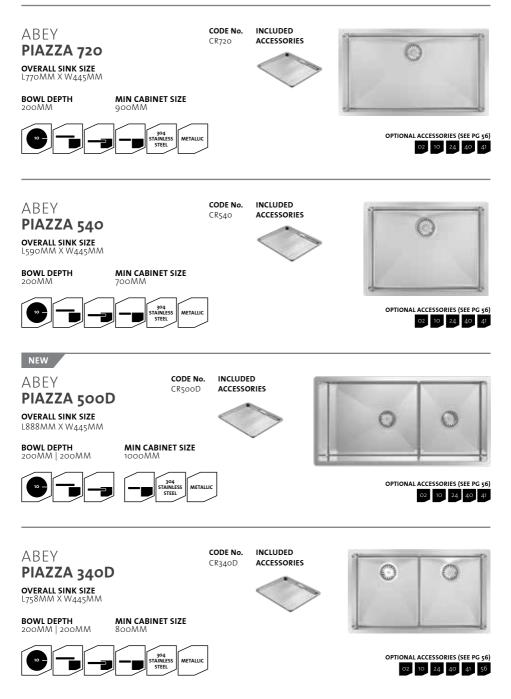
NOTE. L Indicates left bowl positioning.

















OVERALL SINK SIZE L390MM X W445MM



CODE No. CR340







### ABEY EURONOX 100

OVERALL SINK SIZE L860MM X W500MM

BOWL DEPTH 175MM

> 304 STAINLESS STEEL

MIN CABINET SIZE

500MM

**CODE No.** EUA100L EUA100R

NOTE. L Indicates left bowl positioning. R Indicates right bowl positioning.



OPTIONAL ACCESSORIES (SEE PG 56) 01 08 23 28 29

### ABEY EURONOX 125

OVERALL SINK SIZE L1020MM X W500MM

BOWL DEPTH MIN CABINET SIZE S 125MM | L 175MM 600MM



CODE No. EUA125L EUA125R

NOTE. L Indicates left bowl positioning. R Indicates right bowl positioning.



OPTIONAL ACCESSORIES (SEE PG 56)

### ABEY EURONOX 180

OVERALL SINK SIZE L1160MM X W500MM

BOWL DEPTH 175MM | 175MM MIN CABINET SIZE



CODE No. EUA180L EUA180R

NOTE. L Indicates left bowl positioning. R Indicates right bowl positioning.







## ABEY ENTRY 100

OVERALL SINK SIZE

BOWL DEPTH 165MM





CODE No. EN100L EN100R

NOTE. L Indicates left bowl positioning. R Indicates right bowl positioning.



OPTIONAL ACCESSORIES (SEE PG 56)

ABEY ENTRY 100+

OVERALL SINK SIZE L840MM X W435MM

BOWL DEPTH 165MM MIN CABINET SIZE



CODE No. PR100L+ PR100R+

NOTE. L Indicates left bowl positioning. R Indicates right bowl positioning.





## ABEY **ENTRY 175**

OVERALL SINK SIZE L1080MM X W480MM


### BOWL DEPTH 165MM | 165MM

MIN CABINET SIZE 800MM



CODE No. EN175L EN175R

NOTE. L Indicates left bowl positioning. R Indicates right bowl positioning.



**OPTIONAL ACCESSORIES (SEE PG 56)** 01 08 28

### ABEY ENTRY 180

**OVERALL SINK SIZE** L1080MM X W480MM

**BOWL DEPTH** 165MM | 165MM MIN CABINET SIZE 700MM



CODE No. EN180L EN180R

NOTE. L Indicates left bowl positioning. R Indicates right bowl positioning.



OPTIONAL ACCESSORIES (SEE PG 56) 01 08 28

### ABEY ENTRY 200

OVERALL SINK SIZE L1140MM X W480MM

**BOWL DEPTH** MIN CABINET SIZE 165MM | 165MM 800MM



CODE No. EN200L EN200R

NOTE. L Indicates left bowl positioning. R Indicates right bowl positioning.



**OPTIONAL ACCESSORIES (SEE PG 56)** 01 08 28







BRUSHED

304 STAINLESS

STEEL

ABEY BAR THE TODD BSS

LIMITED STOCK

CODE No. BSS



OVERALL SINK SIZE L360MM X W360MM BOWL DEPTH

CODE No.

BS1



LIMITED STOCK

THE BARWON BSL

ABEY BAR



304 STAINLESS

STEEL

BRUSHED

304 STAINLESS STEEL

304 STAINLESS

STEEL

BRUSHED

SATIN

OVERALL SINK SIZE L370MM X W450MM

MIN CABINET SIZE

BOWL DEPTH 160MN

CODE No.

OVERALL SINK SIZE

MIN CABINET SIZE

BOWL DEPTH

160MM

400MM

L360MM X W390MM

BSL



CODE No.

OVERALL SINK SIZE

MIN CABINET SIZE

450MM ROUND

BOWL DEPTH

185MM

500MM

PR6



SCHOCK BAR EURO ER100


ABEY BAR

BS<sub>1</sub>

CODE No. ER-100B ONYX ER-100W ALPINA ER-100C CONCRETE ER-100CR CROMA CRISTALITEO' OVERALL SINK SIZE



0





### ABEY LAUNDRY **LT100**

CODE No. LT100 LT100B (WITH OVERFLOW)

# 0

OVERALL SINK SIZE L390MM X W450MM

BOWL DEPTH 230MM





ABEY LAUNDRY THE LATROBE LT70



CODE No.

LT70 LT70A (WITH BYPASS) LT70B (WITH OVERFLOW) LT70C (WITH BYPASS & OVERFLOW)

OVERALL SINK SIZE L726MM X W500MM

BOWL DEPTH 260MM MIN CABINET SIZE

25-STAINLESS STELL SATIN 701T

# ABEY LAUNDRY



### LT120 LT120B (WITH OVERFLOW)

CODE No.

OVERALL SINK SIZE L470MM X W450MM

BOWL DEPTH 250MM

MIN CABINET SIZE



### ABEY LAUNDRY THE DOUBLE LEICHARDT LT45D



CODE No. LT45D LT45DA (WITH BYPASS) LT45DB (WITH OVERFLOW) LT45DC (WITH BYPASS & OVERFLOW)

OVERALL SINK SIZE L860MM X W510MM

BOWL DEPTH 260MM | 260MM

MIN CABINET SIZE







0



ONYX

ALPINA

304 STAINLESS

STEEL



CRISTALITEO

OVERALL SINK SIZE L838MM X W530MM

BOWL DEPTH 240MM

MIN CABINET SIZE 900MM

ΝΔΝΟ

GRANITE



85

ABEY LAUNDRY THE HUNTER AL100

304 STAINLESS

STEEL

304 STAINLESS STEEL

SATIN



AL100A (WITH BYPASS)

OVERALL SINK SIZE L406MM X W466MM

BOWL DEPTH 200MM

30LTR

MIN CABINET SIZE 500MM

45LTR

SATIN



OVERALL SINK SIZE L456MM X W522MM

**BOWL DEPTH** 

MIN CABINET SIZE 500MM

250MM

CODE No.

PR45A (WITH BYPASS)

L600MM X W500MM BOWL DEPTH

MIN CABINET SIZE

PR45B (WITH OVERFLOW) PR45C (WITH BYPASS & OVERFLOW) OVERALL SINK SIZE

PR45

250MM

700MM

45LTR

POLISHED

### ABEY LAUNDRY THE LEICHARDT LTS45

304 STAINLESS

STEEL

ABEY LAUNDRY

**THE LODDEN PR45** 

CODE No. LTS45 LTS45A (WITH BYPASS) LTS45B (WITH OVERFLOW) LTS45C (WITH BYPASS & OVERFLOW)

### ABEY LAUNDRY THE LEICHARDT LTS45UX









304

STAINI FSS

STEEL

ABEY LAUNDRY

THE LEICHARDT LT45

SATIN

OVERALL SINK SIZE L509MM X W471MM

**BOWL DEPTH** 

45LTR

CODE No.

250MM

45LTR

LTS45UX LTS45UB (WITH OVERFLOW)

OVERALL SINK SIZE

MIN CABINET SIZE

L438MM X W489MM **BOWL DEPTH** 

600MM

250MM

MIN CABINET SIZE



CODE No. L145 LT45A (WITH BYPASS) LT45B (WITH OVERFLOW) LT45C (WITH BYPASS & OVERFLOW)







# ABEY PREPARATION ISLAND CANALE SLIM PSA900

OVERALL SINK SIZE L874MM X W145MM

**BOWL DEPTH** 203–217MM MIN CABINET SIZE



# ABEY PREPARATION ISLAND CANALE SLIM PSA1200

OVERALL SINK SIZE L1155MM X W145MM

BOWL DEPTH 203-217MM MIN CABINET SIZE



CODE No. PSAgoo







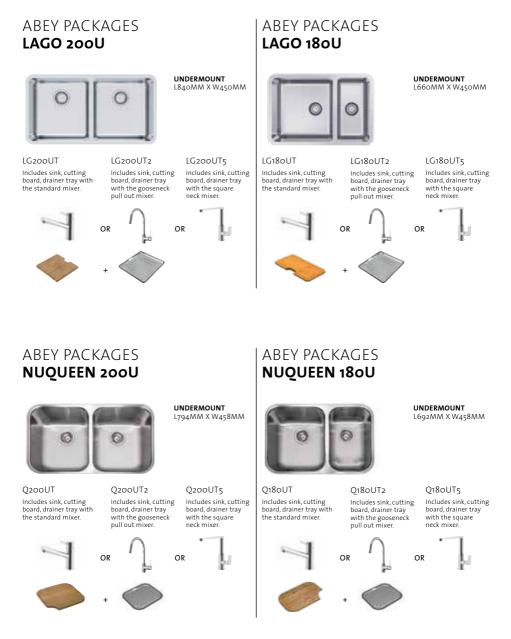






# **ABEY**PACKAGES

**Abey's** quality sink packages include our popular sink designs, your choice of kitchen mixer as well as a chopping board and drainer tray.



## **ABEY PACKAGES** LAGO 200



INSET L840MM X W450MM

## ABEY PACKAGES **LAGO 180**



INSET L660MM X W450MM

LG200T Includes sink, cutting board, drainer tray with the standard mixer.

Includes sink, cutting board, drainer tray with the gooseneck pull out mixer.

1G200T2

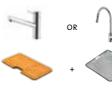




OR

LG200T5 Includes sink, cutting board, drainer tray with the square neck mixer.

LG180T Includes sink, cutting board, drainer tray with the standard mixer.



LG180T2 Includes sink, cutting board, drainer tray with the gooseneck pull out mixer.

LG180T5 Includes sink, cutting board, drainer tray with the square neck mixer.



ABEY PACKAGES NUQUEEN 200



Q200T Includes sink, cutting board, drainer tray with the standard mixer.





INSET L796MM X W475MM

Q200T5

neck mixer.

Includes sink, cutting board, drainer tray

with the square

**NUQUEEN 180** 



OR

Q180T Includes sink, cutting board, drainer tray with the standard mixer.



O180T2 Includes sink, cutting board, drainer tray

with the gooseneck pull out mixer.



INSET

Q180T5 Includes sink, cutting board, drainer tray

L696MM X W475MM



The information within this Kitchen Collection is current as of June 2018. For up-to-date information, please visit abey.com.au

# ABEY PACKAGES



### WHISPAIR 316 STAINLESS STEEL CHICAGO 100

OVERALL RANGEHOOD SIZE L1000MM X D750MM X H600MM

COOKING COVERAGE 800MM - 1000MM COOKING SURFACES



CODE No. X5C10S5.EPP



REMOTE MOTOR SYSTEM – 2010M3/HR EXTRACTION

# WHISPAIR 316 STAINLESS STEEL NEW YORK 120

OVERALL RANGEHOOD SIZE L1200MM X D750MM X H585MM

COOKING COVERAGE 1000MM - 1200MM COOKING SURFACES



CODE No. X5N12S5.EPP



REMOTE MOTOR SYSTEM – 2010M3/HR EXTRACTION

# WHISPAIR 316 STAINLESS STEEL WASHINGTON 200

OVERALL RANGEHOOD SIZE L1960MM X D480MM X H330MM

COOKING COVERAGE

1500MM - 2000MM COOKING SURFACES

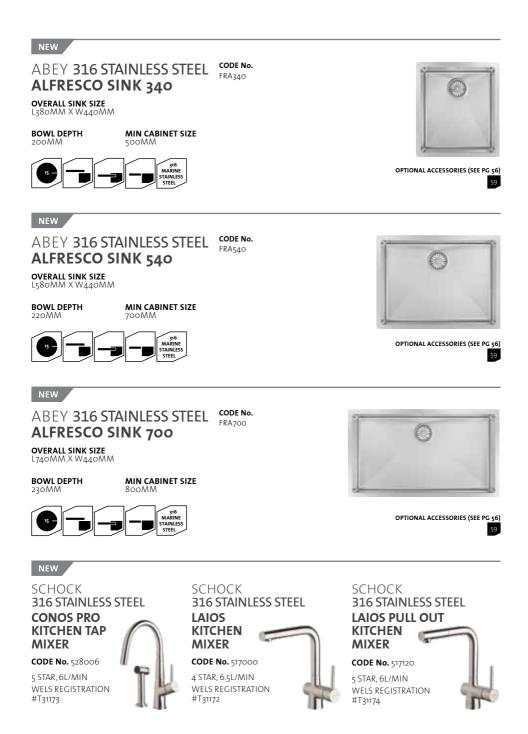


0

**CODE No.** X3W20S5.2EPP



TWIN REMOTE MOTOR SYSTEM – DUAL 2010M3/HR EXTRACTION



# **GESSI**COLLECTION

As a genuine Italian company, **Gessi** focuses on uncompromising craftsmanship, and a new style of living with designs that are to be experienced, not just admired. Everything Gessi creates, and every process involved in the creation, considers the environment in which we live in and the environment in which the product resides. This is one of the many reasons Gessi is actively sought after by architects, interior designers and creatives for not only their work space, but also their private residences, hotels and even yachts. Gessi is committed to designing innovatively using state-of-the-art technology, while also having a low environmental impact. They excel at creating sharp design and finishes, while using the highest quality material and meticulous Italian workmanship.









4 STAR FLOW RATE 7.5/L MIN WELS REGISTRATION #T24574 MADE IN ITALY



CODE No. 29811 CHROME 29811BN BRUSHED NICKEL



GESSI EMPORIO PULL OUT DUAL FUNCTION SPRAY KITCHEN MIXER

5 STAR FLOW RATE 6.0/L MIN WELS REGISTRATION #T30051 MADE IN ITALY



CODE No. 23543 CHROME 23543BN BRUSHED NICKEL



# A R M A N D O V I C A R I O C O L L E C T I O N

Located in Gozzano, Italy, **Armando Vicario** are renowned for their modern design and high-quality kitchen tapware. Their products have been selling for over 40 years, and have consistently used professionalism, experience and constant engagement to produce high-quality taps for a modern design and reliable "Made in Italy" mark. Sleek, simple and stylish — the Armando Vicario range displays European elegance that is designed to last and to impress.

Their well-articulated product range starts from modern single lever mixers in a young and functional design, to the most classic old time pieces.



### ARMANDO VICARIO LUZ KITCHEN MIXER CHROME (LUZ)



- N 84



### ARMANDO VICARIO SINGLE LEVER KITCHEN MIXER

4 STAR FLOW RATE 7.5/L MIN WELS REGISTRATION #T25595 MADE IN ITALY







ARMANDO VICARIO PROVINCIAL EXPOSED BREECH SET

3 STAR FLOW RATE 9.0/L MIN WELS REGISTRATION #T26558 MADE IN ITALY



CODE No. 400160 CHROME 400160BN BRUSHED NICKEL 400160BR BRONZE



ARMANDO VICARIO PROVINCIAL

### PALAIS 4 STAR FLOW RATE 7.5/L MIN

4 STAR FLOW RATE 7.5/L MIN CHROME WELS REGISTRATION #T25199 FINISHES WELS REGISTRATION #T25199(V) MADE IN ITALY

AADE IN ITALY			
_			
CHROME	BRUSHED	BRONZE	

CODE No. PALAIS CHROME PALAIS-BN BRUSHED NICKEL PALAIS-BR BRONZE



### NEW



MF BRONZE

BRUSHED

CHROME

CODE No. 400674 CHROME 400674BR BRONZE 400674BN BRUSHED NICKEL



The information within this Kitchen Collection is current as of June 2018. For up-to-date information, please visit abey.com.au

MADE IN ITALY

CHRO

# GARETHASHTONCOLLECTION

**Gareth Ashton** captures the essence of global design. Its range is built on the latest technologies, practices and solutions in the industry to ensure their customer a pleasurable kitchen experience with modern tapware. Using their unique heritage of innovation, Gareth Ashton continues to bring contemporary style into the homes and spaces of Australia. Today, Gareth Ashton offers not only kitchen tapware solutions, but also a complete bathroom look with toilets, basins, baths, showers and accessories.

They use a contemporary design of minimalism, sleek lines and a combination of organic and angular shapes — Gareth Ashton is, and always will be, a perfect addition to any modern kitchen space.



CODE No.

3K6 3K6-B 3K6-BB 3K6-BN 3K6-GM

BRUSHED

GUNMETA

BRUSHED BRASS





GARETH ASHTON LUCIA SK5 (PULL OUT SPRAY)

5 STAR FLOW RATE 6.0/L MIN WELS REGISTRATION #T25835



CODE No. SK5





CHROME

CHROME

ABEY

CHROME

ABEY

SPRAY)

MIXMASTER

(PULL OUT

4 STAR FLOW RATE 6.5/L MIN WELS REGISTRATION #T17145



GARETH ASHTON CONIC 5K2 (CONCÉALED PULL OUT)

5 STAR FLOW RATE 6.0/L MIN WELS REGISTRATION #T26148

CHROME

ABEY

MALIBU P

4 STAR FLOW RATE 7.0/L MIN WELS REGISTRATION #T25890 CODE No. 5K2



CODE No. MALIBUP



CHROME

ABEY MALIBU Q 4 STAR FLOW RATE 7.0/L MIN WELS REGISTRATION #T25889 CODE No. MALIBUO

CODE No.



CHROME

ABEY DISABLED MIXER

3 STAR FLOW RATE 8.0/L MIN WELS REGISTRATION #T17036(V)















### ABEY MIXMASTER 35

4 STAR FLOW RATE 7.5/L MIN WELS REGISTRATION #T17035





CODE No. MK1



# ACCESSORIES

### DRoo6 STAINLESS STEEL DISH RACK



DROO7 STAINLESS STEEL DISH RACK



DTA23 SCHOCK DRAIN TRAY



CNA-5-388 CONCERTINA 5 SECTION



ADT1 STAINLESS STEEL DRAIN TRAY



SE33 STAINLESS STEEL DRAIN TRAY



DTA16 STAINLESS STEEL DRAIN TRAY



1CIVQ DRAIN TRAY





DT-05 STAINLESS STEEL DRAIN TRAY



1TRE B\_FAST CUTTING BOARD



**DTAo8** DRAIN TRAY



SLCB SLIDING BAMBOO CUTTING BOARD



1TOF29 CUTTING BOARD WITH MAGNETS



CBB390 CUTTING BOARD



CBB220 CUTTING BOARD



AQCB BAMBOO CUTTING BOARD



SBCB CUTTING BOARD





CBB245 BAMBOO SMALL CUTTING BOARD

CBB210PZ

BAMBOO CUTTING BOARD

629064 BLACK GLASS CHOPPING BOARD



1VSOF STAINLESS STEEL DRAINER



1VOF STAINLESS STEEL COLANDER



COA29 COLANDER



CBB386S CUTTING BOARD

44

CBB368

629371RG

629371BN

629373RG

48

629373BN

TRIM KIT ROSE GOLD

TRIM KIT BRUSHED NICKEL

TRIM KIT ROSE GOLD

TRIM KIT BRUSHED NICKEL



LARGE BAMBOO CUTTING BOARD



629309RG/629309BN TRIM KIT ROSE GOLD/BRUSHED NICKEL



629320RG/629320BN TRIM KIT ROSE GOLD/BRUSHED NICKEL



DG1 DRAIN GRID



CNA-5-405 PIAZZA PLUS CONCERTINA



DTA18-316 ALFRESCO DRAIN TRAY



690019 PRO CARE SET (SUITABLE FOR CRISTADUR SINKS)



### VICTORIA

### Abey Head Office

57–81 Abey Rd Cobblebank Ph: 03 9747 7777 Selection Gallery 335 Ferrars St Albert Park Ph: 03 8696 4000

### NEW SOUTH WALES

Office 1E Danks St Waterloo Selection Gallery Ph: 02 8572 8500

### QUEENSLAND

Office 33–35 Blue Eagle Dr Meadowbrook Ph: 07 3440 5500 Selection Gallery 94 Petrie Tce Brisbane Ph: 07 3369 4777

### NORTHERN TERRITORY Ph: 1800 809 143

**SOUTH AUSTRALIA Ph:** 1800 809 143

TASMANIA

**Ph:** 1800 809 143

### WESTERN AUSTRALIA

Selection Gallery 12 Sundercombe St Osborne Park Ph: 08 9208 4500

NOVEMBER 2018



The information within this Kitchen Collection is current as of November 2018. For up-to-date information, please visit **abey.com.au**. Abey recommends sink cut outs to only be undertaken with the actual physical product as a guide.

### INFORMATIONABEY

Abey's Selection Galleries specialise in showcasing the latest trends and designs from Italy. With a large range on offer, you can create a Kitchen that is tailored to your taste whilst displaying the latest in European styling. With a qualified design team to assist you, immerse yourself in the selection process at one of our galleries today.